
MAXIMUM 783 KW (1050 HP) @ 2100 RPM [INTERMEDIATE DUTY]

STANDARD EQUIPMENT

MG-5222 DC

Input couplings 14"/18 " torsional type Metric design (except for some power transmitting components) Oil pressure gauge Oil strainer and oil filter SAE housings no. 1 or 0





OPTIONS	MG-5222 DC
12V or 24V electric selector valves	x
Companion flange/bolt set	x
Electric trailing pump - 1016473	x
Free-standing arrangement	x
Metric to NPTF adapter kit	x
Mounting brackets	x
Oil temperature gauge/switch	x
PTOs (run at engine direction/engine speed)	x
Live - Size 32-4, 1017177; Size 38-4, 1017177	
With Clutch - Size 32-4, 1017820/B; Size 38-4, 1017820/B	
PTO Torque Capacity: Size 32-4 = 592 N·m (436 lbf-ft); Size 38-4 = 1187 N·m (875 lbf-ft)	
Raw/fresh water heat exchangers	x
Trolling valves (mechanical or electrical)	x
Remote mounted oil filter kit - K1296	x
Weight (dry weight - alloy housing)	1050 kg

Contact Twin Disc for Survey Society Approvals and Classifications.

Specifications subject to change without prior notice in the interest of continual product improvement.

INPUT RATINGS - KILOWATTS (KW) (HORSEPOWER [HP])*

MG-5222 DC	Reduction Ratios Int		liate Duty	Medium Duty		Continuous Duty	Max rated input speed and
	:1	@2100 RPM	@2300 RPM	@1800 RPM	@2100 RPM	@1800 RPM	min. engine low idle speed RPM
	4.03, 4.59	720 kW (965 hp)	783 kW (1050 hp)	600 kW (805 hp)	678 kW (909 hp)	600 kW (805 hp)	2500 max.
	5.04, 6.10		763 KW (1030 Hp)	600 KW (605 fip)	676 KW (909 lip)	600 KW (605 lip)	450 min.

^{*} Ratings shown for use with standard right hand rotation engines.

SERVICE CLASSIFICATION DEFINITIONS

Pleasure Craft [PC]: Up to 500 hours/year, low load factor usage planing hull vessels where typical full engine throttle operation is less than 10% of total time. The balance of operation at 80% of full engine throttle or less. Marine transmissions for use in long range pleasure cruisers, sportfish charter boats/patrol boats do not qualify for Pleasure Craft Service.

Note: Some revenue producing applications such as Planing Hull Bristol Bay Gillnetter do qualify under Pleasure Craft rating definition.

Light Duty [LD]: Relatively low hour usage (less than 1500 hours per year) where full throttle operation is 2 hours out of 12.

Typical applications include planing hull vessels such as fire boats, sportfish charter boats, and patrol/custom boats. This rating is also applicable to some bow and stern thruster applications.

Intermediate Duty [ID]: Hour usage of up to 2000 hours/year (for models MG-5114 Series and smaller) and up to 3000 hours/year (for models larger than MG-5114 Series) with 50% of the operating time at full engine rating.

Typical applications include planing hull vessels such as ferries, fishing boats, some crew boats, and some displacement hull yachts as well as some bow and stern thruster applications.

Medium Duty [MD]: Hour usage of up to 4000 hours/year with up to 80% of operating time at full engine power. This duty classification is for usage where some variations in engine speed/power occur as part of normal vessel operation.

Typical vessels include mid-water trawlers, crew/supply boats, ferries, and some inland water tow boats.

Continuous Duty [CD]: For use in continuous operation with little or no variation in engine speed/power setting.

Typical vessels include fishing trawlers, tow/tug boats and ocean going vessels.

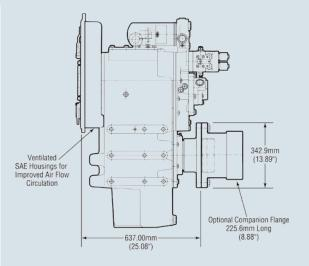
Important Notice: Torsional Vibration: Disregarding propulsion system torsional compatibility could cause damage to components in the drive train resulting in loss of mobility. At minimum, system incompatibility could result in gear clatter at low speeds.

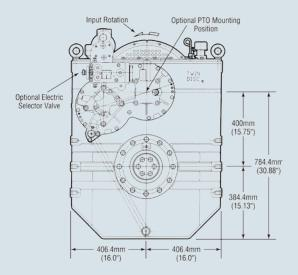
The responsibility for ensuring that the torsional compatibility of the propulsion system is satisfactory rests with the assembler of the drive and driven equipment.

Torsional vibration analysis can be made by the engine builder, marine survey societies, independent consultants and others. Twin Disc is prepared to assist in finding solutions to potential torsional problems that relate to the marine transmission.

Twin Disc, Incorporated reminds users of these products that their safe operation depends on use in compliance with engineering information provided in this bulletin. Users are also reminded that safe operation depends on proper installation, operation and routine maintenance and inspection under prevailing conditions. It is the responsibility of the user (and not Twin Disc, Incorporated) to provide and install guards or safety devices which may be required by recognized safety standards or by the Occupational Safety and Health Act of 1970 and its subsequent provision.

MG-5222 DC







Twin Disc, Incorporated Racine, Wisconsin 53403 U.S.A Phone +1-262-638-4400 Fax +1-262-638-4482 www.twindisc.com